

VFD

Micro Drive

Single Phase

IP20

Accessory Data Sheet

Invertek E3 Series

Variable Frequency Drive

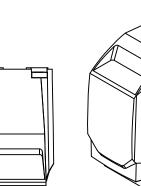
MARK: _

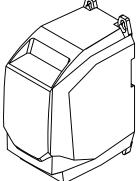
PROJECT: _____

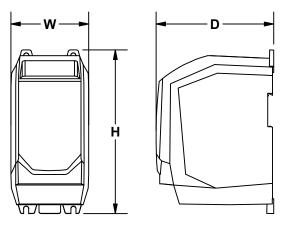
DATE: _____

SPECIFICATIONS (PCS Motors Only)

SPECIFICATIONS (PCS Motors Only):									
	Input Range:	200-240±10% VAC Single Phase / 48-62Hz							
	Output Ratings:	Output Power 240V Single Phase 1/2~1-1/2 HP							
		Overload Capacity 150% Overload for 60 sec.							
		Output Frequency 0~500Hz, 1Hz resolution							
	Ambient Condition:	Operating Temperature -20 to 50°C							
		Altitude up to 2000m maximum UL approved							
		Above 1000m derate by 1% per 100m							
	Enclosure:	IP20							
	Programming:	Built in keypad							
	Control Specifications:	Control Method single phase V/F with starting							
		boost							
		PWM Frequency 4-32kHz Effective							
		Stopping Modes:							
		Ramp to stop adjustable .1 to 600 seconds							
		Coast to stop							
		Motor flux braking							
		Skip Frequency single point user adjustable							
		Setpoint Control							
		MODBUS RTU, Profibus DP, DeviceNet, EthernetIP							
	I/O Specifications:	Power Supply 24 Volt DC, 100mA,							
		10 Volt DC, 5mA for potentiometer							
		Programmable Inputs: 4 Total, 2 Digital, 2 D/A selectable							
		Programmable Outputs: 2 Total, 1 D/A selectable, 1 relay							
		Relay Output: Maximum 250V/6A AC, 30V/5A DC							
	Control Features:	Analog Output: 0 to 10 Volt Internal PID control with feedback							
	Standards								
	Compliance:	UL, cUL							
	compliance.								







Size VO1D10N00D shown.

DIMENSION DATA

Catalog No.	Voltage	Max HP	Output*	н	w	D	Wt.
VO1D10N00D	200-240	1/2	4.3	6.81	3.27	4.84	2.4
VO1D12N00D	200-240	1	7.0	6.81	3.27	4.84	2.4
VO1D13N00D	200-240	1-1/2	10.5	8.70	4.33	5.91	5.7

ALL DIMENSIONS IN INCHES. WEIGHTS IN LBS. *RATED OUTPUT CURRENT (AMPS)